# Verification of Vehicular Emitted Aerosol Components in Soil Biochemical Characteristics

**Ubuoh Emmanuel Attah** Department of Urban and Regional Planning, Federal University of Technology, Owerri, Imo State, Nigeria.

Article Info	ABSTRACT						
Article history:	The study was carried out in Avu Junction in Owerri West L.G.A. at graded						
Received Jul 26, 2012 Revised Oct 26, 2012 Accepted Nov 4, 2012	distant from the tarred road with an average vehicular flow between 10,00 to 12,000 per day. Soil samples were taken at the distant of 50m, 100n 150m and 200m respectively. And auger soil samples were taken at the depths of 0-30 cm and 30-45 cm accordingly. Soil factor, heavy metals are microbial populations were investigated at graded distances. From the resu						
Keyword:	of soil factors, pH values indicated acidity with decreased distant from the tarred road ranging between $4.52 - 6.32$ , soil temperature on the topsoil was						
Aerosol Biochemical Vehicular Soil Factors and Heavy Metals	higher than subsoil ranging between $4.52 - 0.52$ , son temperature on the topson was higher than subsoil ranging between $19-25$ °C and $18 - 22$ °C and soil moisture increases with increased distant from the tarred road ranging between $10.00 - 13.3$ . Heavy metal concentrations in the soil increased with decreased distant in the order of Pb $< Zn < Ni < Cu < Cd$ . Overall results revealed that Cd in the soil constitutes the highest percentage of $91.7\%$ , Ni 90.9%, Cu $90.1%$ , Pb. 84.7% and Zn. $81.7%$ . Significantly, higher fungi and bacterial populations were recorded at increased distant from the tarred road. This then called for proactive measures to checkmate soil contamination due to pollutants from vehicular flows.						
	Copyright © 2012 Institute of Advanced Engineering and Science. All rights reserved.						

**Ubuoh Emmanuel Attah** Department of Urban and Regional Planning, Federal University of Technology, Owerri, Imo State, Nigeria. Email: attahubuoh@gmail.com

#### 1. INTRODUCTION

**R**oads form the main system of transportation of the region. Driving a car is the most air polluting act an average citizens commits. Roadside soils often show a high degree of contamination that can be attributed to motor vehicles (Weckwerth ,2001). This is because car exhaust is toxic at ground level. Trace heavy metal contamination in the soils is a major concern because of their toxicity and the threat to human life and environment (Barbhuiya et al, 2008). This has led to the loss of forest cover and subsequent loss of soil fertility. Heavy metals such as Cu, Cd, Ni, and Pb are potential soil and water pollutants (Mander, 1983; Pagotto et al (2001) . Vehicular discharge of numerous gaseous and trace metals contaminants due to incomplete combustion of petroleum fuel adversely affects the microbial population and their activities in soil. Contamination of litter and soil with metals can result in reduced rates of litter decomposition, soil respiration, nitrogen mineralization and soil enzyme activity (Tyler et al, 1989). Moderate soil contamination by metals has been shown to reduce the soil microbial biomass and certain indices of its activity (Brooks et al, 1986).

The interactions of chemical, physical and biochemical factors are responsible for holding the complex soil system in a dynamic equilibrium. Population dynamics of soil microorganisms is largely regulated by vegetation and soil characteristics. Soil micro flora exerts considerable influence on soil fertility and plant growth. Biochemical processes provide better estimates of the functional attributes of the microorganisms in an ecosystem. These are generally determined by the estimation of the rate of biochemical

processes involving microbial enzymes, and soil factors. Enzymes in soil are biologically significant as they are involved in cycling of nutrients and can influence the availability of nutrients to plants thus playing an important role in the initial phase of decomposition of organic matter (Joshi, 1991).**Tropical and sub-tropical soils have received less attention in relation to microbial dynamics** as affected by disturbances (Joshi et al, 1992; Barbhuiya et al, 2008).

The present study aims to understand the influence of roadside pollution caused by vehicular flow/density on population and activity of microorganisms and physicochemical properties of the soil in Owerri West Local Government Area of Imo State.

# 2. MATERIALS AND METHODS

# (a) Study Area

The research study is carried out in Owerri West Local Government Area of Imo State. It is located in the southern part of the State within latitude  $06^0 52$ ' E and  $07^0 05$ ' E, longitude  $05^0$ , 15' N and  $05^0 34$ ' N of the South East Zone of Nigeria. It comprises about 16 autonomous communities and share common boundary with villages like Ohaji/Egbema, Mbaitoli, and the area has a total landmass of about 3,787 square km. The area is sandy-loamy and some sandy-clay loam that has made the zone good for agriculture. It has mean annual rainfall of about 2250 -3000mm that begin from the months of March to October, and the temperature ranges from  $35^{0}$ C -  $37^{0}$  C. It is situated within tropical rainforest that has evergreen broad leaves. Traffic flow in this area is very slow coupled with the police check point that retarded the flow and vehicles spent 30 - 45 minutes with their engines steaming.

#### (b) Soil Samples Collection Techniques:

The study site considered for the present study was Avu- Port Harcourt Roads with heavy vehicular flow where soil samples were collected at graded distances of 50m, 100m, 150m and 200m away from the road side, and two soil samples were collected from each points at the depths of 0.30 and 30-40 m respectively. Samples collected were analyzed for the following:

- (1) Soil Factors such as soil pH, soil temperature and soil moisture
- (2) Heavy Metals such as Lead (Pb), Cadmium (cd), Copper (cu), Zinc (zn), and Nickel (Ni) and ,
- (3) Microbial Population to include fungal, and bacterial

#### (c) Laboratory Analytical Techniques:

For analyses in the laboratory, soil factor such as soil pH, soil temperature (ST), and soil moisture content (SMC), and bacterial counts (BC) were also observed.pH of sampled soils were determined from supernatant obtained after 1:1 (w:v) mixture of the soil samples were made with sterile distilled de-ionized water. The pH was further measured using a PYE UNICAM model 291 mkz pH meter with a combined glass electrode. The temperature of each soil sampled was measured using Mercury-in-glass thermometer that was inserted into the affected soil for 20-30cm beneath the soil for 5minutes to stabilize for accurate reading, and was done onsite.

For the determination of soil moisture content of each soil sampled, APHA (1985) was used for the measurement. 10 grams of each soil sample was heated in a hot air for 8-12 hours at  $80^{\circ}$  C till constant weight was obtained. The difference between the original weight and the consistent final weight obtained was taken as the weight of the moisture content of the soil samples. Fungal populations were estimated by Warcup's soil plate method using rose bengal agar medium. The inoculated plates were incubated at  $25\pm1^{\circ}$ C and colony forming units were enumerated after 5 days. Dilution plate method was used to estimate bacterial populations developing on nutrient agar medium. The inoculated plates were incubated at  $30\pm1^{\circ}$ C and colony forming units were enumerated after 24 h from the plate of higher dilutions (Prescot et al, 1988).

# 3. RESULTS AND DISCUSSION

The results of the study are presented in Table 1- Table 4. From Table 1, the result shows that soil factors such as pH, soil temperature and soil moisture varied considerably. At the distant of 50m with the depth of the soil within 0 - 45cm soil pH varied between 4.52 - 5.10, soil temperature 21 - 25 <sup>0</sup>C, and 10 - 10.1 %. At 100cm, soil pH at the same depth ranged between 5.15 - 5.17, soil temperature 21 - 23 <sup>0</sup>C, and soil moisture 10.01 -10.1%. At 150 cm and 200cm, soil Ph ranged between 5.75 - 5.96, soil temperature 18 - 19 <sup>0</sup>C, Soil moisture 10.6 - 11.1% and soil pH ranged between 6.25 - 6.32, soil temperature 22 - 24 <sup>0</sup>C, and soil moisture ranged between 13.1 - 13.3% respectively. The results further indicated that soil pH from the main road is more acidic than soil sampled away from the main road that moves toward alkalinity, and the

**1**49

top soil at the depth of 0-30cm was also more acidic than soil depth of 30 - 45 cm (Figure 1). At the same depths, the top soil had an increased in temperature than the sub-soil and the surface temperature decreases with distant. The same trend is found in soil moisture which is influenced by heat intensity from ambient temperature.

S/N	Sample Points	Depth (cm)	pН	Soil Temperature ( <sup>0</sup> C)	Soil Moisture	
1	50	0 -30	4.52	25	10.1	
		30-40	5.10	21	10.00	
2	100	0 -30	5.15	23	10.1	
		30-40	5.17	21	10.01	
3	150	0 -30	5.75	19	10.6	
		30-40	5.96	18	11.1	
4	200	0 -30	6.25	24	13.1	
		30-40	6.32	22	13.3	

Source: Fieldwork, 2010

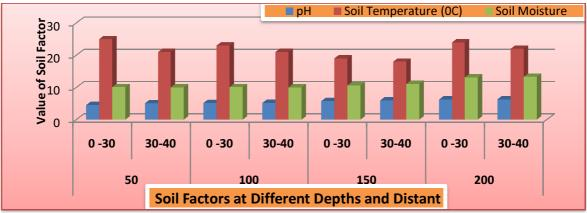


Figure 1. Variation of Soil Factors at different Depths and Distant

Table 2 :Heavy Me	tal Concentrations	in the Soil at	<b>Graded Distance</b>
-------------------	--------------------	----------------	------------------------

S/N	SAMPLE POINT (m)	Depth (Cm)	Pb (Kg)	Cd(Kg)	Cu(Kg)	Zn (Kg)	Ni(Kg)
1	50	0 -30	4.95	1.65	1.74	4.78	2.51
		30-45	1.95	1.15	1.72	2.40	1.75
2	100	0 -30	2.40	0.85	1.01	3.43	1.95
		30-45	0.91	0.95	1.65	1.51	1.31
3	150	0 -30	1.90	1.15	0.94	1.51	0.41
		30-45	0.85	0.78	0.94	1.48	0.56
4	200	0 -30	1.90	0.62	0.48	1.51	0.52
		30-45	0.65	0.62	0.86	1.62	0.55
Total			15.51	7.74	9.34	18.24	9.10
Mean			1.94	0.94	1.17	2.28	1.14
STD			10.16	11.0	10.8	9.78	10.9
Coefficient			84.7%	91.7%	90.1%	81.6%	90.9%

Source: Fieldwork, 2010

From Table 2, the results shown that heavy metal concentrations in the soil at graded distances varied from one point to the other. For instant at 50 -200m with the soil depth of 30 cm, lead ranged between 1.90 - 4.95 kg,  $30-45 \ 0.65 - 1.95$  kg, cadmium 0.62 - 1.65 kg and 0.62 - 1.15kg, copper 0.48 - 1.74kg and 0.86 - 1.72 kg, zinc 1.51 - 4 78kg and 1.62 - 2.40kg, nickel 0.41 - 2.51 kg and 0.55 - 1.75kg respectively. Above all, lead concentration in the soil was found to have a total of 15 51 with mean of 1.94, standard deviation of 10.16 with coefficient of 84.7%. Cadmium had a total of 7.74 with mean of 0.94, standard deviation of 11.0 with coefficient of 91.7% and cadmium comes mostly from diesel fuel (Dierkes and Geiger, 1999). Copper had a total of 9.34 kg with mean of 1.17, standard deviation of 10.8 with coefficient of 81.6% and zinc concentration in the roadside has been confirmed to be tires wear of vehicles Krzysztofiak

Verification of Vehicular Emitted Aerosol Components in Soil Biochemical Characteristics (Ubuoh EA)

(1984) and nickel had a total concentration of 9.10kg with mean of 1.14, standard deviation of 10.9 and coefficient of 90.9% respectively. And according to Parry et al (1981), Joshi et al (1991), metals concentrations in the roadsides like lead is caused by leaded gasoline, tire wear, lubricating oil, grease and bearing; zinc is caused by tire wear, motor oil, engine parts, brake emission; copper, cadmium and nickel are caused by bearing wears, fuel burning, batteries and lubricating oil.

From the results, it is further observed that heavy metal concentrations were higher in the top soils at the depths of 0-30cm and the concentrations decreased with distance from the road side (Figure 2). And these then indicated soil being polluted by heavy vehicular flows. The results is further explained by authors like Ihenyen (1992), Weckwerth (2001), who attributed high degree of heavy metal contamination in the soil due to motor vehicles. Dierkes and Geiger (1999) viewed that among the larger number of heavy metals, lead, cadmium and zinc are the most common metals that accumulates in the roadsides soils. But, the overall results indicated that cadmium had the highest percentage of concentration in the soil followed by nickel and third copper.

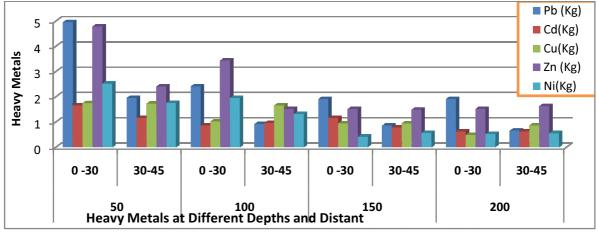


Figure 2. Variation of Heavy Metal Concentrations in the Soil at Graded Distance

		Table 3. Soil	Bacterial at	Graded Distant		
SOI	L BACTERIAL	Unit	50m 0-30cm	100m 0-30cm	150m 0 -30cm	200m 0-30cm
1	Thermophillus Bacilli(TB)	Cfu/g	$1.9 \text{ x} 10^3$	$1.6 \times 10^7$	$1.5 \times 10^3$	$1.3 \times 10^4$
2	Streptococcus Cremoris	Cfu/g	$1.4 \times 10^7$	-	-	-
3	Streptococcus Spp	Cfu/g	$1.6 \ge 10^5$	-	-	-
4	Streptococcus Cremoris	Cfu/g	$1.4 \text{ x } 10^3$	-	$1.4 \text{ x } 10^2$	$1.3 \ge 10^{1}$
5	Bacillus Spp	Cfu/g	$1.3 \times 10^{7}$	-	-	-
6	Nitrosococuss nitrosus	Cfu/g	-	$8 \text{ x} 10^4$	-	-
7	<u>Clos tridilum Spp</u>	Cfu/g	-	$1.2 \times 10^3$	-	-
8	Microecus Varians	Cfu/g	-	$1.2 \times 10^3$	-	-
9	<u>Pseudomonas Spp</u>	Cfu/g	-	1.0 x 10	1.4 x 102	$1.5 \ge 10^3$
10	Spirillium Spp	Cfu/g	-	1.5 x 10	$12.2 \text{ x} 10^6$	$13 \times 10^4$
11	<u>Agrobacter Spp</u>	Cfu/g	-	-	$1.6 \ge 10^6$	1.9 x 10 <sup>6</sup>
12	Bacillius Thermoplilus	Cfu/g	-	-	$1.7 \text{ x} 10^{6}$	$11 \times 10^{5}$
13	Nitrosomonas eunpae	Cfu/g	-	-	-	-
2	<b>TH 1 1 1 1 1 1 1 1 1 1</b>					

Source: Fieldwork, 2010

Table 3 refers to the bacterial population in the soil at the graded distant away from the roadside. From the results, some bacterial populations showed an increasing trend with decreasing distant from the roadside while some showed increasing trend with increasing distant away from the roadside. For instant, *thermophillus Bacilli* bacterial population that can survive under an increased temperature Pagotto et al (2001), indicating that at 50m with the soil depth of 0 -30 cm, the TB was more in population, while at 200 m with the soil depth of 0-30 cm the TB was less (Figure 3). This trend was experienced in bacterial population like *Streptococcus Cremoris* which is equally attributed to high temperature from the roadside, and it could also survive at the lower temperature with the present of organic matter or availability of organic substrates in the soil away from the roadside (Mishra, 2001).

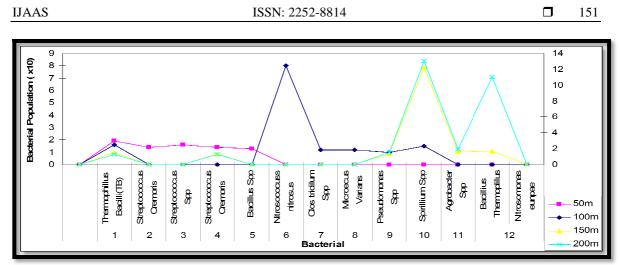


Figure 3. Variations of Bacterial Population in the Soil with Distance from the Roadside

Conversely *Streptococcus Cremoris*\_and, <u>Bacillus Spp</u> could not survive lower temperature inversion in the soil this then lead to complete extinction. Above all, others could not survive the increased in temperature closed to the roadside, but survived away with increased population. Genera like <u>Nitrosomonas</u> <u>eunpae</u> was completely not available in the soil attributed to it susceptibility to environmental factors. The results of this kind is in line with the report of air pollution on soil microbe by Brookes et al (1986), who observed 41.6 percent reduction in soil species quantity, 37.5 percent in species density, 69.5 percent reduction in dominance of *oribatida* due to air rich in heavy metals. Williamson and Evans (1973), Post et al (1996) observed a decrease in abundance of mites due to the high level of inorganic lead in the soil with the increasing distance from the source of emission. The reduction of microbial activity in the roadside soil due to vehicular pollution has been confirmed by authors Brookes et al (1986). Reduction of bacterial and fungal community showed a significant decline from main road, and the reduction was suggested to be the result of heavy metal concentrations in the soil at distant that ranged between 50 – 200m. The result is consistent with the finding of (Joshi et al, 1991).

SOIL FUNGAI ISOLATED		Unit	50m	100m	150m	200m
501	ET en Gin Bolinieb		0-30cm	0-30cm	0.30cm	0.30cm
1	<u>Aspergillus fumigatus</u>	Cfu/g	2x <sup>5</sup>	$2x^6$	-	x <sup>8</sup>
2	Rhizopus Strolnifer	Cfu/g	$\mathbf{x}^2$	x <sup>6</sup>	-	x <sup>9</sup>
3	<u>Mucor hiemalis</u>	Cfu/g	x <sup>3</sup>	x <sup>5</sup>	$\mathbf{x}^{6}$	$x^{10}$
4	Mucor miehei	Cfu/g	x <sup>3</sup>	x <sup>5</sup>	$\mathbf{x}^7$	$\mathbf{x}^4$
5	Penicillium spp	Cfu/g	$\mathbf{x}^4$	x <sup>5</sup>	x <sup>7</sup>	x <sup>9</sup>
6	Ailernaria tennis	Cfu/g	$\mathbf{x}^2$	-	-	$\mathbf{x}^{1}$
7	Themonye	Cfu/g	x <sup>3</sup>	x <sup>2</sup>	-	
8	Sporotrichum	Cfu/g	-	x <sup>7</sup>	-	
9	<u>Thermophillium</u>	Cfu/g	-	x <sup>2</sup>	x <sup>3</sup>	
10	<u>Asperallusniger</u>	Cfu/g	-	-	$\mathbf{x}^4$	-
11	Hernicola grisea	Cfu/g	-	-	x <sup>5</sup>	x <sup>6</sup>
12	Emericella indulcna	Cfu/g	-	-	x <sup>8</sup>	x <sup>12</sup>
13	Fursarium Spp	Cfu/g	-	-	$\mathbf{x}^2$	x <sup>3</sup>
14	Aspergillus Flerns	Cfu/g	-	-	$\mathbf{x}^4$	
15	Alternaira spp	Cfu/g	-	-	-	
16	Ascomyces spp	Cfu/g	-	-	-	

Source: Fieldwork, 2010.

From Table 4, fungi population densities are higher in 200m, 150 and 100m away from the roadside, while there is decrease in fungi population at 50m along the roadside. The decrease in number of soil microbes can be attributed to the effects of vehicular flows that emits heavy metals and the wearing of tire along the road side. The result is consistent with the finding of (Acea and Carballa, 1985; Nwaugo et al, 2005). The results also indicated that greater number of microbes such *Aspergillus fumigatus*, *Rhizopus Strolnifer*, *Mucor hiemalis*, *Mucor miehei*, *Penicillium spp*, *Ailernaria tenniss*, and *Themonye* were isolated at 50m (Brookes, et al, 1986; Chessbrough, 1987) stated that good spore formers can survive within harsh environmental conditions like in the 50m soil samples.

Verification of Vehicular Emitted Aerosol Components in Soil Biochemical Characteristics (Ubuoh EA)

### 4. SUMMARY AND CONCLUSION

From the results, it is observed that soil pH was lower at 50m from the roadside indicating acidity in the soil which affect productivity of the soil the reflected the stunted plant growth near the roadside. Soil temperature was also identified along the roadside with decreased soil moisture at decreased distant. Also heavy metals were found closed to the main road. Similarly greater number of bacteria and fungal were found in greater population at distance away from the soil samples closed to the roadside. This has affected the activities of microorganisms the would have helped in decomposition process for mineralization and mobilization of soil nutrients. It is then concluded that since there is little or no human activity along the roadside, heavy traffic has caused the declined in the microbial population in the study area.

It is the recommended that, for sustainable soil quality management for food production:

- (1) Affected soil with low pH should be limed
- (2) Ring roads should be constructed to divert traffic in Owerri west
- (3) Maintenance of vehicles should be monitored by vehicles inspection officers (VIO) to make sure that vehicles are not smoked unnecessarily.
- (4) Exotic trees should be planted linearly for gaseous exchange for air quality
- (5) The soil that is heavily contaminated with lead should not be used for growing of food crops but for ornamentals trees.
- (6) Farmers working on the contaminated soil should wear gloves and shoes to avoid self contamination
- (7) And farmers should remove gloves and shoes at the doorway to avoid tracking soils indoors where children play on the floor.

#### REFERENCES

- [1] Acea, M. J. and T. Carballa, (1985): First Results of Study of the Microbial Population of humid zone gr. *Agrobiologia*, 44: 395 412.
- [2] APHA, (1985): Standard Methods for the Examination of Wastewater, 15<sup>th</sup> Edition. American Public Health Association. Washington, D.C.
- [3] Barbhuiya, A. R., A. Arunachalam, P.C. Nath, M.L., Khan and K. Arunachalam, (2008): Leaf litter decom Namdapha National Park, Arunachal Pradesh, Northeast India. J. Forest Res., 13: 23-34.
- [4] Brookes, P.C., S.P. McGrath and Heijnen, (1986): "Metal Residues in Soil Previously Treated with Sulphur and Nitrogen Fixation by Blue-green algae." Soil Biol.Biochem, 19: 219 -220.
- [5] Chessbrough, M. (1987): Medical Laboratory Manual for Tropical Countries 4<sup>th</sup> Edition. Tropical Health Technology and Butterworth, London.
- [6] Dierkes, C. and W. F. Geiger, (1999): "Pollution Retention Capabilities of Roadsides Soils". *Water Science Technology*. Pg. 201-208.
- [7] Ihenyen, A.E., (1992): "Trace Metals in Bottom Sediments of Harbour of Lagos, Nigeria". *Environmental Monitoring and Assessment*. Pg.259-264.
- [8] Joshi, S.R. G.D. Sharma and R.R. Mishra, (1993): "Microbial Enzyme Activities related to litter decomposition of the North-East India." Soil Biol. Biochem., 25:1763 – 1770.
- [9] Joshi, S.R., M. Chauhan, G.D. Sharma and R. R. Mishra, (1991): *Effect of Deforestation on Microbes, Eastern Himalaya*. In : Studies in Himalaya Ecobiology, Rajwas, G. S. (Ed.). Today and tomorrow.
- [10] Krzysztofiak, L., (1984): "Contents of Copper, Zinc, and Lead in Ant. Lasius Niger (L) Occurring on Roadside Lawns". Bull. Pollution Acad. Sci. Biol. Sciences. Pg. 851-854.
- [11] Mander, U. (1983): The Effect of Roadside Woods and Hedges on the distribution of Heavy Metals alongside Motorways. Acta et comm., Univ. Tartuensis 647: 50-66 (In Russian, summary in English).
- [12] Mishra, P. C. (2001): Soil Pollution and Soil Organisms. Published by Ashish Publishing House, New Delhi, pg 62-85.
- [13] Nwaugo, V.O., Onyeagba, R. A. and N.C. Nwahchukwu, (2005): *Effect of Gas Flaring on Soil Microbial Spectrum in parts of Niger Delta*, Microbiological Department, Abia State University, Uturu, Nigeria.
- [14] Pagotto, C.N. Remy, M. Legret, and P.Cloirec, (2001): "Heavy Metal Pollution of Road Dust and Roadside". *Environment Techn.*, 22:307-319.
- [15] Parry, G.R. Jonhnson, M.S. and R.M. Bell, (1981): Trace Metal Survey of Soils as a Policy Development. *Environmental Pollution Service*. Pg. 97-107.
- [16] Post, R. D. and A.N. Beeby, (1996): "Activity of the Microbial Decomposer Community in Metal-contamination", Environment Techn Vol 4. p 703 – 709.
- [17] Prescot, L.M. and Harley, J.P. and D. A. Klein, (1988): *Microbiology* 4<sup>th</sup> Edition, WCB, McGraw Hill New York, London.
- [18] Tyler, G., A. M Pahlsson, G. Bengtsson, E. Baath and L. Tranvik, 1989. Heavy Metal Ecology of ten vertebrates. Water Air Soil Pollution, 47:189-215.
- [19] Weckwerth, G., (2001):"Verification of Traffic Aerosol Component in the Ambient Air of Colognou"s. Pg 36-55.
- [20] Williamson, P. and P.R. Evans, (1973): "A Preliminary Study of the Effects of High Levels Inorganic Lead on Soil Fauna". *Pedobiologia*. Pg. 16-21.